
0.6mm Pitch Stacking Height 3mm to 16mm Connector

FX8, FX8C Series

FX8 Series



Note that FX8 series and FX8C series are not mated with each other.

Features

1. Stacking Height 3mm to 16mm available

The board to board stacking height can correspond to 3mm~16mm.

2. SMT Coplanarity

The coplanarity of the SMT solder area lead is maintained at the high accuracy of less than 0.1mm.

3. Mating Guide

The very small and guide rib is provided, and secures $\pm 0.6 \text{mm}$ self-alignment, considering the mating operativity into accounts.


4. Mis-insertion Prevention

The boss prevents mis-insertion in the board to cause due to the boss position and boss diameter.

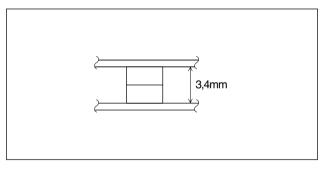
5. Two-piece Connection Product

In order to enhance the mating reliability for the fine pitch connector using two-pieces, the two-pieces of connectors are combined by our unique method, and can secure the mount position accuracy. In such a new concept, the two-piece connected product is prepared at every number of contacts (The standard mating pitch for the two-piece interconnected product in two rows is 11mm.)

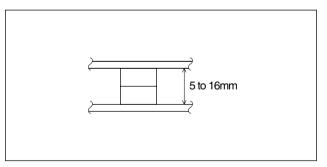
FX8C Series



Stacking Height 3,4mm-FX8 Series



Stacking Height 5 to 16mm-FX8C Series



Applications

Note pc, business equipments, which require miniaturization or light-weight

FX8 Series

■Product Specifications

Rating	Current rating 0.4A Voltage rating 100V AC	Operating Temperature Range -55°C to +85°C Note 1. Operating Humidity Range 40% to 80%			Storage Temperature Range -10°C to +60°C Note 2. Storage Humidity Range 40% to 70%		
Item	Spe	ecification		Condition			
1. Insulation Resistance	1000M ohms min			250V DC			
2. Withstanding voltage	No flashover or insulation	on breakdown.	3	300V AC/1 minute			
3. Contact Resistance	45m ohms max.			100mA			
4. Vibration	No electrical discontinu	ity of 1 μ s or more	F	Frequency: 10 to 55 Hz, single amplitude of 0.75 mm, 2 hours in each of the 3 directions.			
5. Humidity (Steady state)	Contact resistance: 55m ohms ma	x.: Insulation resistance: 100M ohms	min.	96 hours at temperature of 40° C and humidity of 90% to 95%			
6. Temperature Cycle	Contact resistance: 55m ohms ma	x.: Insulation resistance: 100M ohms	min. (. (-55°C: 30 minutes, 15 to 35°C: 2 to 3 minutes			
				85℃: 30 m	ninutes, 15 to 35° : 2 to 3 minutes) 5 cycles		
7. Durability (Mating/un-mating)	Contact resistance: 55m	ohms max.	Ę	50 cycles			
8. Resistance to Soldering heat	No deformation of comp	onents affecting performar	ce. I	e. Reflow: At the recommended temperature profile			
			1	Manual sol	dering: 300℃ for 3 seconds		

Note 1: Includes temperature rise caused by current flow.

Note 2: The term "storage" refers to products stored for long period of time prior to mounting and use. Operating Temperature Range and Humidity range covers non conducting condition of installed connectors in storage, shipment or during transportation.

■Material

Part	Material	Fin	iish	Remarks				
Insulator	PBS	Light brown		Light brown		Light brown		UL94V-0
Header Contact	Phosphor bronze	Contact area Lead area	Gold plated Tin-lead plated					
Receptacle Contact	Phosphor bronze	Contact area Lead area	Gold plated					

Note : The black dots on the insulater will not affect performance.

■Ordering Information

Single Product

$\frac{FX8}{2} - \frac{120}{2} \frac{P}{2} - \frac{SV}{2} \frac{1}{2} \frac{(22)}{2}$

	U G					
Series Name	FX8	Product height v	ariation NoneStandard (Minimum low profile)			
Number of Cor	ntacts :60, 80, 90, 120, 140	1 : +1mm				
Connector type	P : Header	Package Formatter	orm			
	S : Receptacle	None	: Tray package product			
Contact type	SV : Board vertical type	(21)	: Tube packaging product			
		(22)	: Emboss tape package product			

*The embossed tape packaging product is prepared for all number of contacts, except for 140 contacts.

•two-pieces Connection Product $\underline{FX8}$ - $\underline{120/120}$ \underline{P} $\underline{11}$ - \underline{SV} $\underline{1}$ \underline{J}

2	6	4	6	6	U
	4 Con	nector to	Connect	or Pit	ch
60×2, 80×2, 90×2,	6 Con	tact type :	5	SVE	Board vertical type
100×2, 120×2, 140×2	6 Produ	ict height varia	ationBlank:S	tandar	d (Minimum low profile)
120/120 = 240 contacts			1:+	1mm	
P : Header	🕖 J: tw	vo-pieces	connecti	on p	roduct
S : Receptacle					
	60×2, 80×2, 90×2, 100×2, 120×2, 140×2 120/120 = 240 contacts P : Header	Image: Constant of	Image: Construction of the sector o	Image: Connector to Connector 60×2, 80×2, 90×2, Image: Contact type : Image: Cont	Image: Generation of the systemImage: Generation of the system60×2, 80×2, 90×2,Image: Generation of the system100×2, 120×2, 140×2Image: Generation of the system120/120 = 240 contactsImage: Image: HeaderP : HeaderImage: Generation of the system

*The standard delivery packaging of the two-piece connection product is the tray packaging.

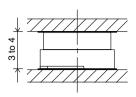
Stacking Height Variation

•Single Product

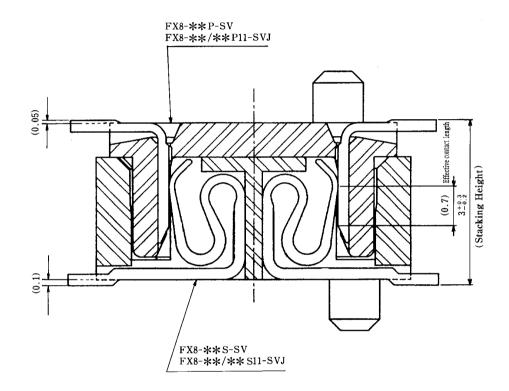
	FX8- * *P-SV	FX8-**P-SV1
FX8-**S-SV	3mm	4mm

•two-pieces Connection Product

	FX8-**/**P11-SVJ	FX8-**/**P11-SV1J
FX8-**/**S11-SVJ	3mm	4mm




Mating Sectional View

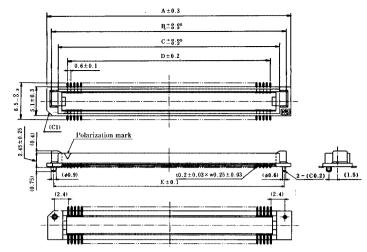


(The above illustration represents the stacking height 3mm type.)

■Header (Single Product)

[FX8-**P-SV]





Unit: mm


Part Number	CL No.	Number of Contacts	А	В	С	D	Е	Tube packaging Quantity (Pieces)
FX8- 60P-SV(**)	578-0001-6-**	60	24.60	23.00	20.70	17.40	22.20	21
FX8- 80P-SV(**)	578-0003-1-**	80	30.60	29.00	26.70	23.40	28.20	17
FX8- 90P-SV(**)	578-0004-4-**	90	33.60	32.00	29.70	26.40	31.20	15
FX8-100P-SV(**)	578-0005-7-**	100	36.60	35.00	32.70	29.40	34.20	14
FX8-120P-SV(**)	578-0006-0-**	120	42.60	41.00	38.70	35.40	40.20	12
FX8-140P-SV(**)	578-0007-2-**	140	48.60	47.00	44.70	41.40	46.20	10

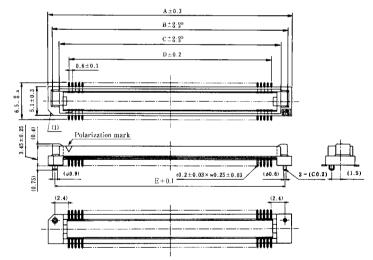
**None: Tray packaging product, 21: Tube packaging product, 22: Embossed tape packaging product

Note 1: To order the tube packaging product, determine a quantity for delivery, multiplying the tube packaging product by an integer.

Note 2: The embossed tape package product is prepared for all number of contacts, except for 140 contacts. In addition, the product will be procured by the reel unit at 1 reel = 1000 pieces. Please refer to the delivery form item on page A235 for details.

[FX8-**P-SV1]





Unit: mm

Part Number	CL No.	Number of Contacts	А	В	С	D	E	Tube packaging Quantity (Pieces)
FX8- 60P-SV1(**)	578-0041-0-**	60	24.60	23.00	20.70	17.40	22.20	21
FX8- 80P-SV1(**)	578-0043-6-**	80	30.60	29.00	26.70	23.40	28.20	17
FX8- 90P-SV1(**)	578-0044-9- * *	90	33.60	32.00	29.70	26.40	31.20	15
FX8-100P-SV1(**)	578-0045-1-**	100	36.60	35.00	32.70	29.40	34.20	14
FX8-120P-SV1(**)	578-0046-4 -* *	120	42.60	41.00	38.70	35.40	40.20	12
FX8-140P-SV1(**)	578-0047-7-**	140	48.60	47.00	44.70	41.40	46.20	10

**None: Tray packaging product, 21: Tube packaging product, 22: Embossed tape packaging product


Note 1: To order the tube packaging product, please determine a quantity for delivery, multiplying the tube package product by an integer.

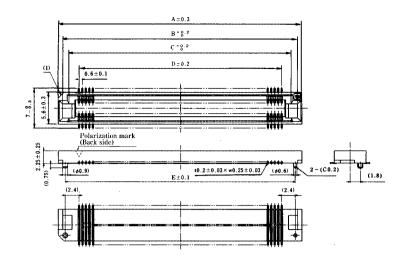
Note 2: The embossed tape package product is prepared for the entire number of contacts, except for 140 contacts. In addition, the product will be sold by the reel unit when 1 reel = 1000 pieces. Please refer to the delivery form item on page A235 for details.



■Receptacle (Single Product)

[FX8-**S-SV]





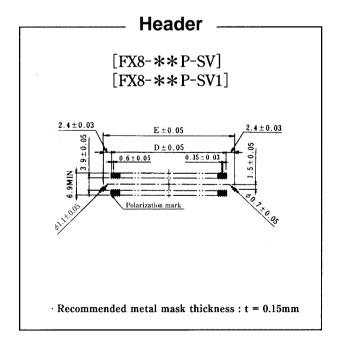
Unit: mm

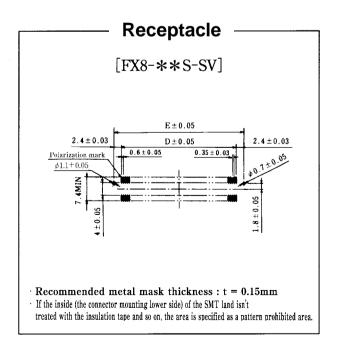
Part Number	CL No.	Number of Contacts	А	В	С	D	E	Tube packaging Quantity (Pieces)
FX8- 60S-SV(**)	578-0201-5-**	60	24.60	23.05	20.80	17.40	22.20	21
FX8- 80S-SV(**)	578-0203-0-**	80	30.60	29.05	26.80	23.40	28.20	17
FX8- 90S-SV(**)	578-0204-3-**	90	33.60	32.05	29.80	26.40	31.20	15
FX8-100S-SV(**)	578-0205-6-**	100	36.60	35.05	32.80	29.40	34.20	14
FX8-120S-SV(**)	578-0206-9-**	120	42.60	41.05	38.80	35.40	40.20	12
FX8-140S-SV(**)	578-0207-1-**	140	48.60	47.05	44.80	41.40	46.20	10

**None: Tray packaging product, 21: Tube packaging product, 22: Embossed tape packageing product

Note 1: To order the tube packaging product, determine a quantity for delivery, multiplying the tube packaging product by an integer.

Note 2: 0The embossed tape package product is prepared for the entire number of contacts, except for 140 contacts. In addition, the product will be sold per reel when 1 reel = 1000 pieces. Please refer to the delivery form item on page A235 for details.




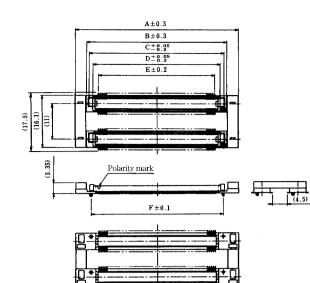


●PCB mounting pattern

■Header (Two-piece Connection Product)

[FX8-**/**P11-SVJ]






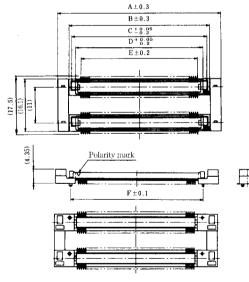
Unit: mm

Part Number	CL No.	Number of Contacts	А	В	С	D	E	F
FX8- 60/ 60P11-SVJ	578-0101-0	60×2	31.70	24.70	23.00	20.70	17.40	22.20
FX8- 80/ 80P11-SVJ	578-0103-6	80×2	37.70	30.70	29.00	26.70	23.40	28.20
FX8- 90/ 90P11-SVJ	578-0104-9	90×2	40.70	33.70	32.00	29.70	26.40	31.20
FX8-100/100P11-SVJ	578-0105-1	100×2	43.70	36.70	35.00	32.70	29.40	34.20
FX8-120/120P11-SVJ	578-0106-4	120×2	49.70	42.70	41.00	38.70	35.40	40.20
FX8-140/140P11-SVJ	578-0107-7	140×2	55.70	48.70	47.00	44.70	41.40	46.20

Note : The two-piece connection product is packaged by tray.

[FX8-**/**P11-SVJ1J]





1.1	
1	
	(4.5)


Unit: mm

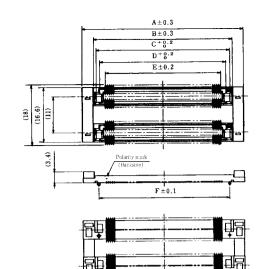
								•	
Part Number	CL No.	Number of Contacts	А	В	С	D	E	F	
FX8- 60/ 60P11-SV1J	578-0141-5	60×2	31.70	24.70	23.00	20.70	17.40	22.20	
FX8- 80/ 80P11-SV1J	578-0143-0	80×2	37.70	30.70	29.00	26.70	23.40	28.20	
FX8- 90/ 90P11-SV1J	578-0144-3	90×2	40.70	33.70	32.00	29.70	26.40	31.20	
FX8-100/100P11-SV1J	578-0145-6	100×2	43.70	36.70	35.00	32.70	29.40	34.20	
FX8-120/120P11-SV1J	578-0146-9	120×2	49.70	42.70	41.00	38.70	35.40	40.20	
FX8-140/140P11-SV1J	578-0147-1	140×2	55.70	48.70	47.00	44.70	41.40	46.20	
Note : The two-piece pr	Jote : The two-piece product is packaged by tray.								

HS A231

■Receptacle (two-piece Connection Product)

[FX8-**/**P11-SVJ]





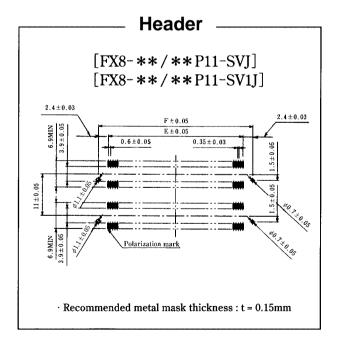


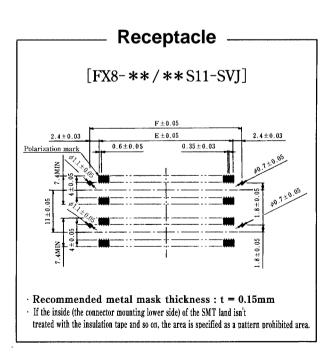
Unit: mm

Part Number	CL No.	Number of Contacts	А	В	С	D	E	F
FX8- 60/ 60S11-SVJ	578-0301-0	60×2	31.70	24.60	23.05	20.80	17.40	22.20
FX8- 80/ 80S11-SVJ	578-0303-5	80×2	37.70	30.60	29.05	26.80	23.40	28.20
FX8- 90/ 90S11-SVJ	578-0304-8	90×2	40.70	33.60	32.05	29.80	26.40	31.20
FX8-100/100S11-SVJ	578-0305-0	100×2	43.70	36.60	35.05	32.80	29.40	34.20
FX8-120/120S11-SVJ	578-0306-3	120×2	49.70	42.60	41.05	38.80	35.40	40.20
FX8-140/140S11-SVJ	578-0307-6	140×2	55.70	48.60	47.05	44.80	41.40	46.20

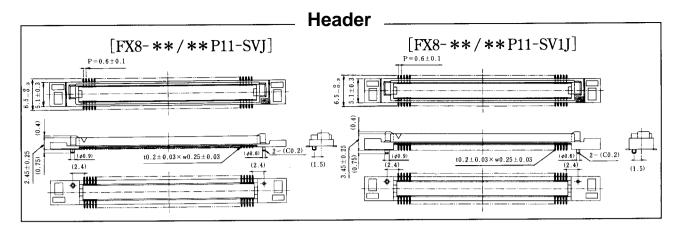
Note 1: The two-piece connection product is packaged by tray.

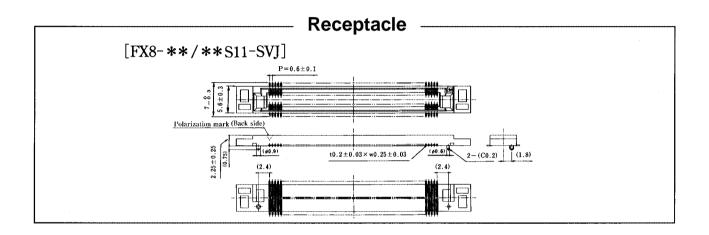
●PCB mounting pattern





Detailed Figure After Joint Removal (two-piece Connection Product)







Connector Precautions for use

1. Tolerance Clearance on Mating Side

The effective contact length of the product is set to 0.7mm. Please use the product so as to set the clearance to less than 0.2mm between the header and the receptacle in the mating process.

2. Fixation between Mounting Boards

The very low profile and compact product, so never fix the connector between boards by mating force only

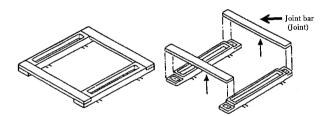
3. Stacking Height Tolerance for Mating

Stack 3mm	3 ^{+0.3} mm
Stack 4mm	4 $^{+0.3}_{-0.2}$ mm

Note: Please Note that the above stacking tolerance doesn't include the solder paste thickness.

4. Handling two-piece connection Product

Both joint bars of the two-piece connection product are fixed by the joint members, but the mating cannot be implemented in that state. Before mating, remove the joint bars as if pull it up. (Don't remove the joint members, before mounting on the board.)



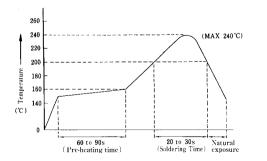


Before removing joint bar



After removing joint bar

5. Mounting Temperature Profile (Reference)



Applicable Conditions				
Reflow system	:IR reflow			
Solder	:Paste type 63 Sn/37 Pb			
	(Flux content 11 wt%)			
Test board	:Glass epoxy 161mm x 100mm x 1.6 mm			
Metal mask thickness	:0.15 mm			
Recommended temperatu	ire profile.			
The temperature may be slightly changed according to the solder				
paste type and amount.				

Packaging Type

Packaging Type	Number of contacts	60 contacts	80 contacts	90contacts	100 contacts	120 contacts	140 contacts	
	Product Pieces	21 pieces	17 pieces	15 pieces	14 pieces	12pieces	10pieces	
Tube packaging	Unit Packaged Sales	Deliver multiplying product pieces (60 contacts: 21, 42)						
	Tube Total Length	550mm±2mm						
Embossed Tape Packaging	Tape Width	44mm	44mm	44mm	56mm	56mm	72mm	
	Product Pitch	12mm						
	Emboss Reel Diameter	Refer to the table on catalog page A236.						
	Product Pieces	1000 pieces per reel						
	Unit Packaged Sales	Per reel						

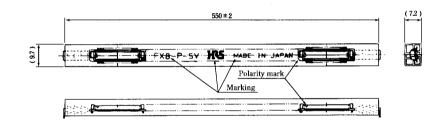
*The above packaging describes about the single product only.

In addition, the packaging of the two-piece connection product is packaged by tray.

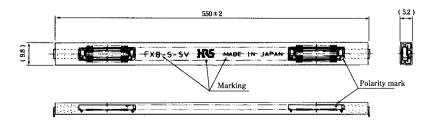
Packaging Specification

[Tube packaging] •Header

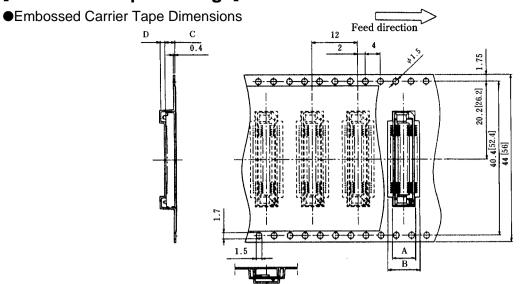
[FX8-******P-SV (21)] [FX8-******P-SV1 (21)]



●Receptacle [FX8-**S-SV (21)]



[Embossed Tape Package]



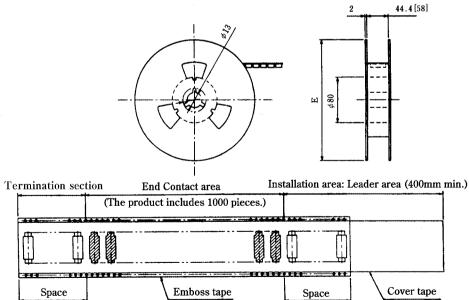
*The above pattern represents the receptacle connector case.

Unit:	mm
Unit.	

P/S	Product No.	A	В	С	D	E
Header	FX8-**P-SV (22)	5.5	7.9	3.2	12	<i>ф</i> 330
	FX8-**P-SV1 (22)			4.2		<i>\$</i> 360
Receptacle	FX8- * *S-SV (22)	6.0	8.4	2.6		<i>ф</i> 330

** : Number of Contacts

Reel Dimensions (FREE)



(10 pockets min.)

(More than 10 pockets)